

## ✓ GF-2000 Series

**✓** BG-600, BG-601 Series

✓BF-400 Series

## Parts Guide and Hydraulic Schematics.



For 2012 and up Grapple Fork 2000 series machines with long and short configurations.

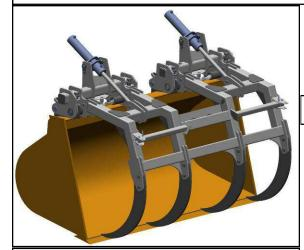


For Big Top grapple BG-600 series, and Small Top BG-601 series of bale grapples.

For Bale Spear BF-400 series of bale forks.




## This manual applies to:



**✓**GF-2000 Series Units

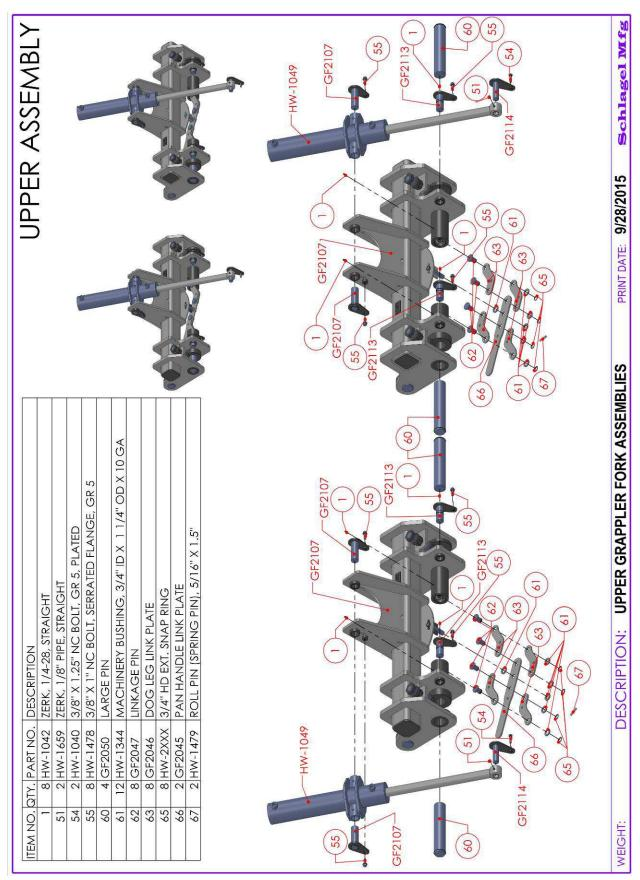


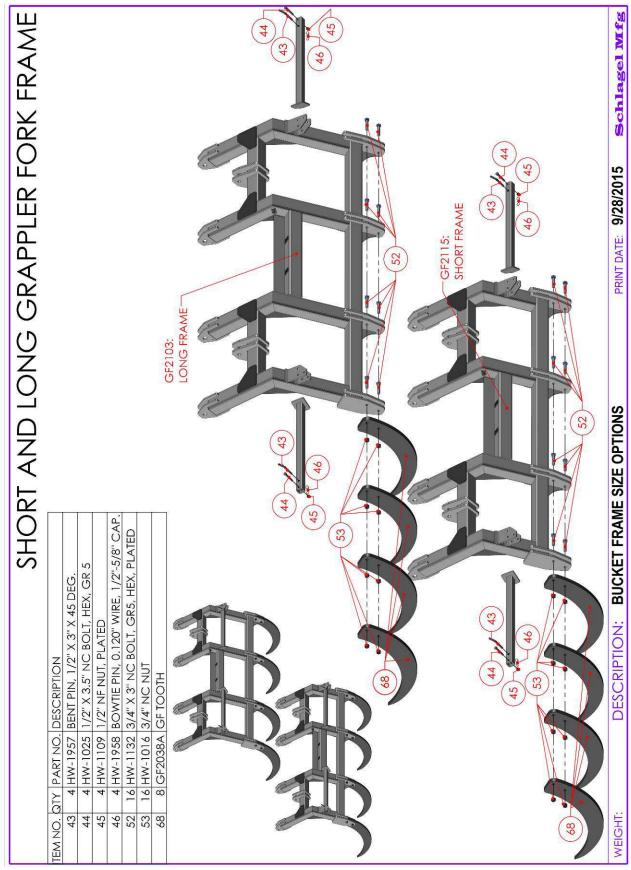
**✓BG-600, BG-601 Series Units** 



**✓BF-400 Series Units** 

Parts are shown followed by hydraulic routing schematics.





Schlagel Manufacturing, Inc. 4154 Buttermilk Road Torrington, WY 82240 PH:888-889-1504

